For all electronic pianos by Kenneth Baker.

PLAYER

Teach yourself to play any make of hi-tech piano from the beginning. Learn how to use the automatic features on your keyboard effectively. Includes chord chart. You play 20 famous songs including – Theme from EastEnders, Isn't She Lovely, When I'm 64, Raindrops Keep Falling On My Head and many more...



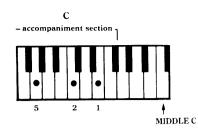
THE COMPLETE THE COMPLETE ELECTRONIC PLANA BOOK 3

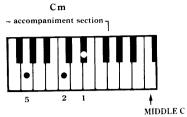
About This Book, 3 New chord: E7, 4 New chord: Em (E Minor), 8 Scale of C; key of C, 12 Scale of F; key of F, 12 New chords: Bb, F7, 13 Sixteenth notes (semiguavers), and dotted rhythms, 20 Scale of G; key of G, 21 New chord: B7, 24 New chords: Gm (G Minor) and Bbm (Bb Minor), 28 Minor keys, 32 Key of D Minor, 32 Key of E Minor, 36 Key of B Flat, 40 New chord: Eb (Major), 40 New chord: Cm (C Minor), 44 Chord chart, 48

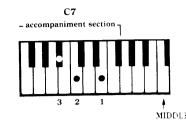
SONGS

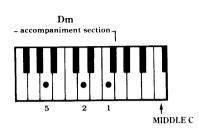
Anniversary Song, 38 Bright Eyes, 8 \Chanson D'Amour, 24 [\]Don't Cry For Me Argentina, 41 Dream Lover, 30 EastEnders (Theme), 42 \ Hava Nagila, 34 \ I Left My Heart In San Francisco, 6 SIsn't She Lovely, 29 Quando, Quando, Quando, 14 Raindrops Keep Falling On My Head, 44 Sunny, 33 Taboo, 37 **C**Telstar, 46 Time On My Hands, 16 ****Tulips From Amsterdam, 18 \searrow When I'm 64, 26 Where Is Your Heart (The Song From Moulin Rouge), 10 Winner Takes It All (The), 4 Yellow Submarine, 22

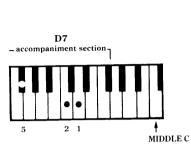
CHORD CHART (Showing all "fingered chords" used in the course)




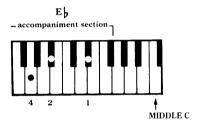






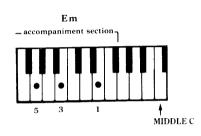


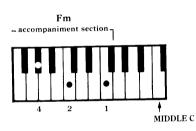


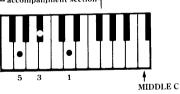


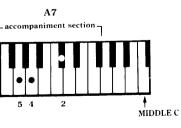
F

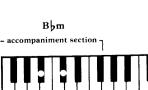
- accompaniment section



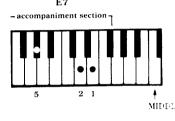


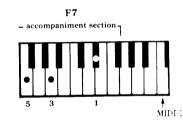


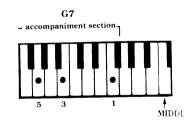


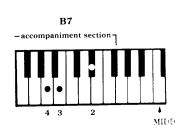


∮ MIDDLE C



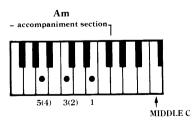






G - accompaniment section MIDDLE C

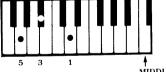
MIDDLE C

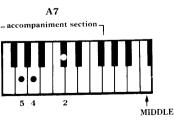


вþ - accompaniment 2

♦ MIDDLE C







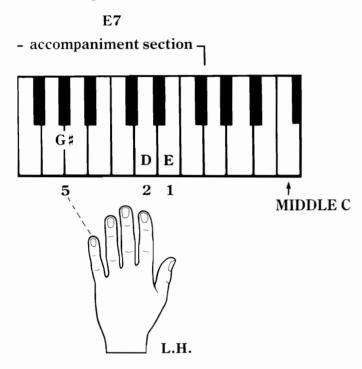
2 1

NEW CHORD: E7

1. One finger chord method:

Locate "E" (the highest one available) in the accompaniment section of your piano. Convert this note into "E7" (see Book Two, p.12, and your owner's manual).


2. Fingered chord method:

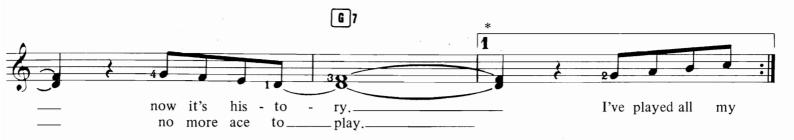


THE WINNER TAKES IT ALL


Words & Music by Benny Andersson & Bjorn Ulvaeus

Tone colour: piano 1 Auto chord: on Rhythm: 8 beat Tempo: medium J = 104Synchro-start: on





* 1st Time Bar. Play this bar on the first time through only (then repeat as marked).




* 2nd Time Bar. Play this bar on the second time through only (then carry on to the end).


© Copyright 1980 Union Songs AB, Stockholm, Sweden for the World. Bocu Music Limited. 1 Wyndham Yard, Wyndham Place, London W1 for Great Britain & Eire. All rights reserved. International copyright secured.


I LEFT MY HEART IN SAN FRANCISCO


Words by Douglas Cross Music by George Cory


Tone colour: vibraphone (vibetone) Auto chord: on Rhythm: swing Tempo: quite slow J = 88Synchro-start: on












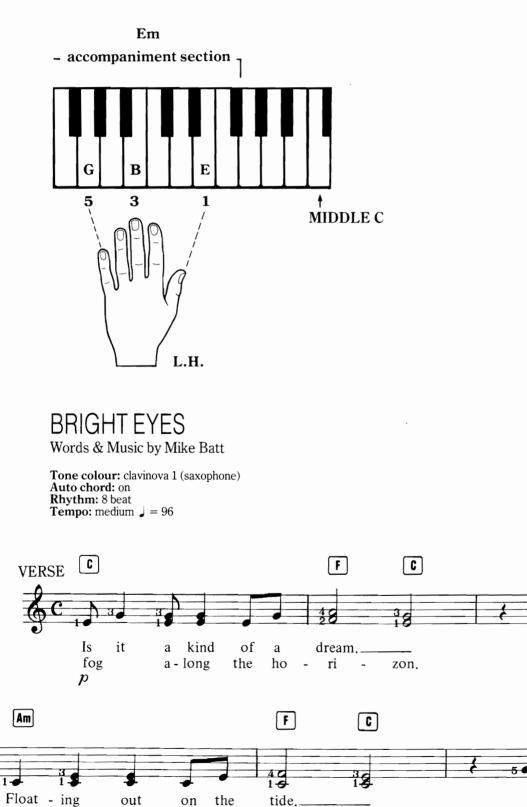


© Copyright 1954 General Music Publishing Co. Inc., USA. Dash Music Co. Limited, 8/9 Frith Street, London W1. All rights reserved. International copyright secured.

1. One finger chord method:

Locate E (the highest one available) in the accompaniment section of your piano. Convert this note into "Em" (see Book One, p.38, and your owner's manual).

2. Fingered chord method:



5


Cold

sound

in

the

air.




© Copyright 1978 SBK Songs Limited/Watership Productions, 3-5 Rathbone Place, London W1 for the World. All Rights Reserved. International Copyright Secured.




Tone colour: vibraphone (vibetone) **Auto chord:** on **Rhythm:** waltz (with 4 bar variation) **Tempo:** slow $\downarrow = 80$ **Synchro-start:** on












* split these two notes (playing lower note first).




© Copyright 1953 Broadcast Music Inc., USA. Campbell, Connelly & Co. Limited, 8/9 Frith Street, London W1. All rights reserved. International copyright secured.


QUANDO, QUANDO, QUANDO

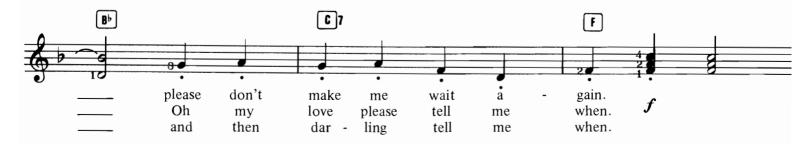
Italian Words by A. Testa English Lyrics by Pat Boone Music by Tony Renis


Tone colour: piano 3 + stereo symphonic (chorus) Auto chord: on Rhythm: samba Tempo: fast J = 112Synchro-start: on












© Copyright 1962 by Ritmi E Canzoni, Italy. © Copyright 1962 by M. Witmark & Sons, USA. Rights for the British Commonwealth of Nations (excluding Canada & Australasia), the Republic of Eire & the continent of Europe (except Latin countries and Switzerland) controlled by Warner Brothers Music Limited, 17 Berners Street, London W1. All Rights Reserved. International Copyright Secured.

TIME ON MY HANDS Words by Harold Adamson & Mack Gordon Music by Vincent Youmans

Tone colour: clavinova 3 (string ensemble) Auto chord: on Rhythm: swing Tempo: medium $\downarrow = 96$






© Copyright 1930 (Renewed 1958) and 1965 Miller Music Corporation and Vincent Youmans Incorporated. Campbell, Connelly & Company Limited, 8-9 Frith Street, London W1. Redwood Music Limited, 14 New Burlington Street, London W1. All Rights Reserved. International Copyright Secured.

TULIPS FROM AMSTERDAM English Words by Gene Martyn Original Words by Neumann and Bader Music by Ralf Arnie

Tone colour: clavinova 5 (jazz organ) + stereo symphonic (chorus) Auto chord: on Rhythm: waltz Tempo: fast J = 184Synchro-start: on







© Copyright 1956 Beboton-Verlag GmbH. Germany. Hans Sikorski Limited, 8-9 Frith Street. London W1. All Rights Reserved. International Copyright Secured.

YELLOW SUBMARINE Words & Music by John Lennon & Paul McCartney

Tone colour: piano 3 + stereo symphonic (chorus) **Auto chord:** on **Rhythm:** bounce (or swing) **Tempo:** medium $\downarrow = 100$ **Synchro-start:** on





* **Triplet.** A triplet is a group of 3 notes played in the time of 2. These three eighth notes (quavers) must be played slightly faster than normal eighth notes, in order to fit them into the bar.

1. One finger chord method:

Locate "B" (the highest one available) in the accompaniment section of your piano. Convert this into "B7" (see Book Two, p.12, and your owner's manual).


2. Fingered chord method:


B7 - accompaniment section A B D \ddagger MIDDLE C 4 3 2 MIDDLE C


CHANSON D'AMOUR

Words & Music by Wayne Shanklin

Tone colour: piano 2 + stereo symphonic (chorus) Auto chord: on Rhythm: swing Tempo: medium J = 100







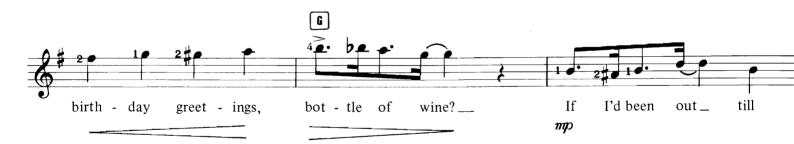
© Copyright 1958 Thunderbird Music Inc., USA. Carlin Music Corporation, 14 New Burlington Street, London W1 for the territory of United Kingdom of Great Britain & Northern Ireland, Eire and the British Dominions, Colonies, Overseas Territories & Dependencies (exc. Canada, Australia & New Zealand). All rights reserved. International copyright secured.


WHEN I'M SIXTY-FOUR Words & Music by John Lennon & Paul McCartney


Tone colour: guitar 1 + stereo symphonic (chorus) **Auto chord:** on **Rhythm:** bounce (or swing) **Tempo:** medium J = 108**Synchro-start:** on













© Copyright 1967 Northern Songs. Under licence to SBK Songs Limited, 3-5 Rathbone Place, London W1. All Rights Reserved. International Copyright Secured.

ISN'T SHE LOVELY Words & Music by Stevie Wonder **Tone colour:** piano 3 + stereo symphonic (chorus) Auto chord: on Rhythm: swing **Tempo:** medium J = 112Synchro-start: on 67 Gm Dm N.C. - ful? Is - n't she ly der Is - n't she love _ won р F 6 7 Dm з 3-Is n't she pre cious less than one Gm F B♭ 3 ē min ute old? I thought _____ through love we'd nev er mf A 7 Dm 67 B flat Ø 5 -5 -3. ťο 10 2 a ź

p

Is -

n't she

love -

ly

as

* Quarter Note (Crotchet) Triplet. 3 quarter notes played in the time of 2. Play these quarter notes slightly faster than

be

mak

-

ing

one

as

usual, in order to fit them into the bar, but keep them even, and equal to each other.

she.

DREAM LOVER Words by Clifford Grey Music by Victor Schertzinger

Tone colour: celesta (clavi) + stereo symphonic (chorus) Auto chord: on Rhythm: waltz Tempo: medium - = 88



not included in the timing of the bar. Play the acciaccatura note as quickly as possible.



© Copyright 1929 Famous Music Corporation, USA. Campbell, Connelly & Co. Limited, 8/9 Frith Street, London W1. All rights reserved. International copyright secured. SUNNY Words & Music by Bobby Hebb

Tone colour: piano 2 Auto chord: on Rhythm: 8 beat Tempo: medium = 96



© Copyright 1965, 1966 Portable Music Co Inc., USA. Campbell, Connelly & Co. Limited, 8/9 Frith Street, London W1. All rights reserved. International copyright secured.



Traditional

Tone colour: marimba (clavi) Auto chord: on Rhythm: march Tempo: medium $\cdot^{j} = 88$



* Grace Notes. Purely ornamental notes not included in the basic timing of the bar. Play your grace notes as quickly as possible.





© Copyright 1987 Dorsey Brothers Music Limited, 8-9 Frith Street, London W1. All Rights Reserved. International Copyright Secured.


TABOO Words by S. K. Russell Spanish words & music by Margarita Lecuona

Tone colour: clavinova 1 (flute) **Auto chord:** on **Rhythm:** tango **Tempo:** medium $\checkmark = 116$



© Copyright 1934 and 1941 by Peer International Corporation. Latin-American Music Publishing Co. Limited, 8 Denmark Street, London WC2. All rights reserved. International copyright secured. ANNIVERSARY SONG Words & Music by Al Jolson & Saul Chaplin


Tone colour: guitar 1 Auto chord: on Rhythm: waltz Tempo: quite fast $\downarrow = 160$



DON'T CRY FOR ME ARGENTINA

Music by Andrew Lloyd Webber Lyrics by Tim Rice

Tone colour: piano 1 Auto chord: on Rhythm: tango Tempo: medium J = 108



© Copyright 1976, 1977 for the World by Evita Music Limited, 138 Piccadilly, London W1. All rights reserved. International copyright secured.

EASTENDERS (THEME) by Leslie Osborne & Simon May

Tone colour: harpsichord 2 + stereo symphonic (chorus) Auto chord: on Rhythm: 8 beat Tempo: medium $\downarrow = 96$













mf










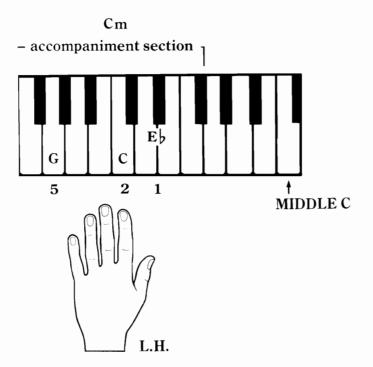




1. One finger chord method:

Locate "C" (the highest one) in the accompaniment section of your piano. Convert this note into "Cm" (see Book One, p.38, and your owner's manual).

2. Fingered chord method:




Compare this chord to C (major), a chord you already know.

RAINDROPS KEEP FALLING ON MY HEAD

Words by Hal David Music by Burt Bacharach

Tone colour: piano 1 + stereo symphonic (chorus) Auto chord: on Rhythm: swing Tempo: medium = 104





© Copyright 1969 Blue Seas Music Incorporated. Jac Music Company Incorporated & Twentieth Century Music Corporation, USA. Island Music Limited, 334/336 King Street, London W6. All Rights Reserved. International Copyright Secured.



Tone colour: clavinova 3 (synthe) + stereo symphonic (chorus) Auto chord: on Rhythm: Latin (or disco) Tempo: medium $\downarrow = 120$

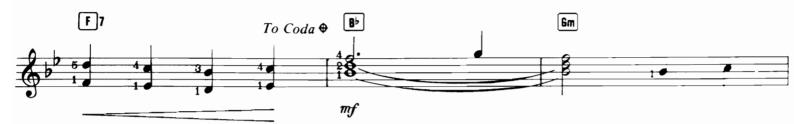





























© Copyright 1962 Ivy Music Limited, 8/9 Frith Street, London W1. All rights reserved. International copyright secured.